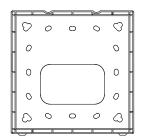
SIEMENS MOUNTING DETAILS

Mounting Matrix / Details

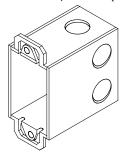
ENGINEER AND ARCHITECT SPECIFICATIONS

(A) UNIVERSAL MOUNTING PLATE



"AS" Mounting (item included with AS series devices)

(B) SINGLE-GANG, FLUSH (BO)

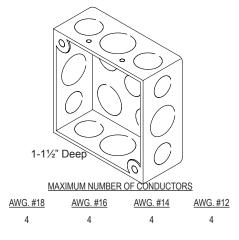


MAXIMUM NUMBER OF CONDUCTORS

AWG. #16 AWG. #18 AWG. #12 AWG. #14

Used with Series AH, AS, MH, NH, NS, ST

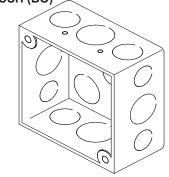
(D) 4" SQUARE, FLUSH (BO)



Used with Series MH115, B6, B10, AH, AS, HS, MBDC, MTH, NH, NS, ST



2-1/8" Deep

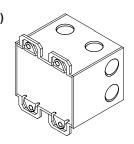


MAXIMUM NUMBER OF CONDUCTORS

AWG. #18 AWG. #16 AWG. #14 AWG. #12

Used with Series MH115, B6, B10, AH, AS, SETSF, SET-ULC, HS, MBDC, MTH, NH, NS, ST

(F) DOUBLE-GANG, FLUSH (BO)

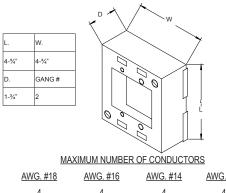


MAXIMUM NUMBER OF CONDUCTORS

AWG. #18 AWG. #16 AWG. #14 AWG. #12 4

Used with Series AH, AS, HS, MT, NH, NS, ST

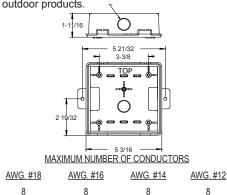
(G) DOUBLE-GANG, SURFACE (BO)



AWG. #12 Used with Series AH, AS, NH, NS, ST

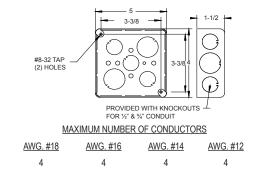
(I) WPBBS (ORDER CODE: RED 500-636137)

Plastic backbox for surface mounting series AS weather-proof outdoor products. $\ \ _{\Sigma}$



(J) BBS BACKBOX (ORDER CODES: RED 500-636110)

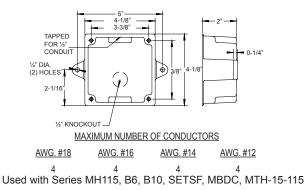
Standard steel backbox with knockouts for interior surface mounting, concealed conduit mounting or semi-flush applications.



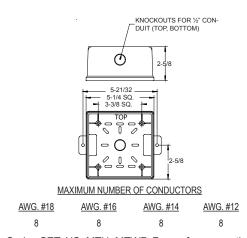
Used with Series MH115, B6, B10, AH, AS, MBDC, MTH-15-115, NH, NS, ST $\,$

(K) WBBS WEATHER RESISTANT BACKBOX (ORDER CODES: RED 500-636129, WHITE 500-636131)

Sturdy die cast housing, threaded conduit hole and knockout for out-door applications.



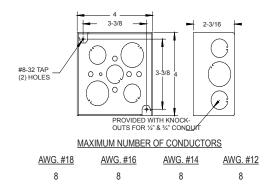
(M) MT-SUR-BOX BACKBOX (ORDER CODES: RED 500-693168, WHITE 500-636118)



Used with Series SET, HS, MTH, MTWP. For surface mounting MT products.

(N) DBBS BACKBOX (ORDER CODE: RED 500-636111)

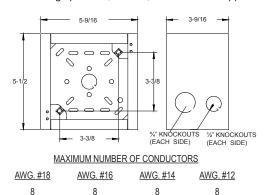
Standard steel backbox provided with knockouts for interior surface mounting, concealed conduit mounting or semi-flush applications.



Used with Series MH115, B6, B10, AH, AS, SETSF, HS, MBDC, MTH, NH, NS, ST

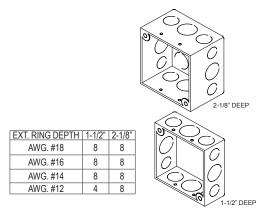
(P) SBBS BACKBOX (ORDER CODES: RED 500-636119, WHITE 500-636120)

For surface mounting speakers, chimes, and electronic applications.



Used with Series B6, B10, CH, SEF, SET, SETFL, HS, MBDC, MTH, NH, NS, ST

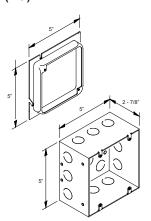
(Q) 4" SQUARE DEEP W/ EXTENSION RING, FLUSH (BO)



Used with Series CH, SEF, SET, SETFL

(U) 5" SQUARE BACKBOX W/ EXTENSION RING, FLUSH (BO)

AWG. #16



(T) WPSBBS (ORDER CODES: RED 500-636139,

5 3/16

AWG. #14

8

AWG. #12

8

MAXIMUM NUMBER OF CONDUCTORS

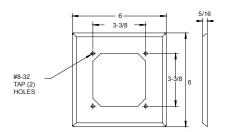
Used with Series ST-WP

WHITE 500-636140)

AWG. #18

(R) SFPS SEMI-FLUSH PLATE (ORDER CODES: RED 500-636124, WHITE 500-636125)

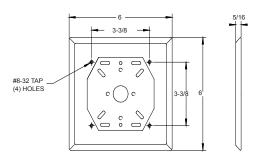
Stamped aluminum surface wall plate which mounts behind the basic unit and serves to cover recessed backboxes in semi-flush mounting applications.



Used with Series MT, SET, SE, NH, NS, ST

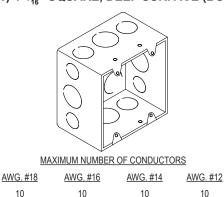
(S) APS ADAPTER PLATE (ORDER CODE: RED 500-630109)

Stamped aluminum adapter plate designed for applications where semiflush installations cannot be used. The plate can be mounted to standard octagon or round backboxes single or double gang boxes or plaster rings. The backbox and basic unit are then fastened to the plate. This type mounting is referred to as a concealed conduit installation.

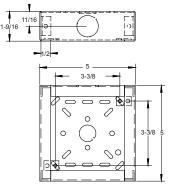


Used with Series MBDC

(W) 411/16" SQUARE, DEEP SURFACE (BO)

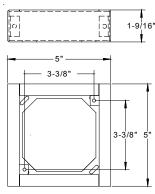


(X) SHBBS SQUARE, SURFACE BACKBOX (Order Codes: Red 500-636126, White 500-636127)



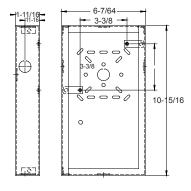
Used with Series AS, AH, NS, Z

(Y) SERS SQUARE SEMI-FLUSH EXTENSION RING (Order Codes: Red 500-636122, White 500-636123)

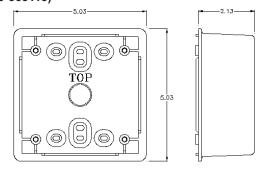


Used with Series CH, SEF, SET

(Z) SBL2S BACKBOX (Order Codes: RED 500-636121)

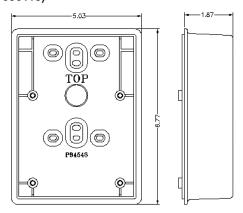


(AA) SPSB (Order Codes: Red 500-636112, White 500-363113)



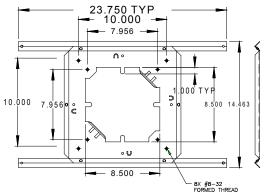
Used with Series SE Speakers

(BB) SPSSB (ORDER CODES: RED 500-636114, WHITE 500-636115)



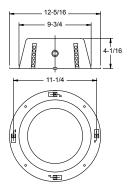
Used with Series SE-MC/HMC (wall mount speaker/ strobe)

(CC) SB-W 8" CEILING SUPPORT BRIDGE (ORDER CODE: WHITE 500-634882)



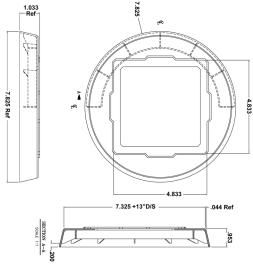
Used with Series S 8" Ceiling Speakers

(DD) SE-1 8" CEILING SPEAKER BACKBOX (ORDER CODE: WHITE: 500-634881)



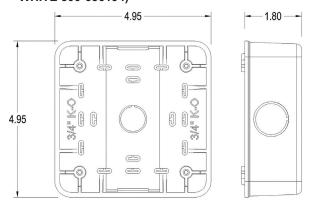
Used with 8" Ceiling Speakers

(EE) SPEXT EXTENSION RING (ORDER CODE: RED 500-636116, WHITE 500-636117)



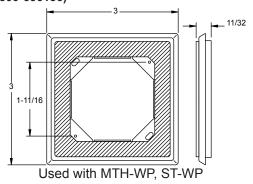
Used with Series SE-MC-C (ceiling mount strobe)

(FF) ZBB (ORDER CODES: RED 500-636193, WHITE 500-636194)

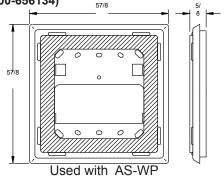


Used with Series Z

(GG) WFPS PLATE (ORDER CODES: RED 500-636135, WHITE 500-636136)



(HH) WFPAS PLATE (Order Codes: Red 500-363133, White 500-656134)



MOUNTING MATRIX	Series SET-C	Series ST	Series ST-MC-RETRO	Series MH115	Series SE	Series B10-115	Sereis CH	Series SETSF-B	Series SETSF	Series MBDC	Series SET/SET Wall Mount	Series SE-C	Series MH	Series MTH	Series NH/NS	Series HS	Series AS/AH	Series AH-WB(3), MT-WP(4), MTH	Series Z
(A) Universal Mounting Plate (included with AS series devices)																	Χ		
(B) 1-GANG x 2" Deep - Flush (BO)		Х											Χ		Χ		Χ		Χ
(D) 4" x 4" x 1.5" Deep - Flush (BO)		Χ	Х	Х		Χ				Х					Χ		Χ		Х
(E) 4" x 4" x 2.125 Deep - Flush (BO)		Х	Х	Χ	Χ	Χ		Χ		Χ				Χ	Χ	Χ	Χ		Х
(F) 2-Gang x 3.5" Deep - Flush (BO)		Х												Χ	Χ	Χ	Χ		Х
(G) 2-Gang x 1.75" Deep - Surface (BO)		Х													Χ		Χ		П
(I) WPBBS-R Weatherproof Backbox for AS-WP																		2	П
(J) BBS Surface (SP) Note 9		Х		Х		Χ				Х					Χ				
(K) WBBS Weatherproof (SP)				Х		Χ			Χ	Х							Χ	3	П
(M) MT-SUR-BOX Surface & Weatherproof (SP)											Χ			Χ		Χ		4	П
(N) DBBS Surface (SP)		Х		Х		Χ			Χ	Х				Χ	Χ	Χ			П
(P) SBBS Surface (SP)	Х	Х				Χ	Х	Х		Х	Χ			Χ	Χ	Χ	Χ		П
(Q) 4" x 4" x 2.125" Box w/ 1.5" Extension Ring- Flush (BO)	Х		Х				Х	Χ			Χ	Х							
(R) SPT Semi-Flush Plate (SP)		Х		Х		Χ	Х	Χ		Х	Χ			Χ	Χ	Χ	Χ		
(S) APS Adapter Plate (SP)						Χ			Χ	Х	Χ								П
(T) WPSBBS-R Weatherproof Backbox for ST-WP																		1	
(U) 5" Square Backbox w/ Extension Ring, Flush (BO)	Х						Χ	Χ				Χ							
(W) 4.6875" x 4.6785" x 2.125" Deep Surface (BO)																			
(X) SHBBS (SP) Shallow Surface		Х				Χ				Χ					Χ		Χ		
(Y) SERSSemi-Flush Extension Ring (Retrofit Appl.)	Х						Χ				Х								
(Z) SBLS-2 Surface (SP)		Х	Χ	Χ		Χ	Χ	Χ		Χ									
(AA) SPSB Backbox for SE Speaker					Χ														
(BB) SPSSB Backbox for SE Speaker Strobe					Χ														
(EE) SPEXT Extension Ring												Χ							
(FF) ZBB																			Χ

MOUNTING NOTES

Caution: The mounting options figures show the maximum number of field wires (conductors) that can enter the backbox used with each mounting option. If these limits are exceeded, there may be insufficient space in the backbox to accommodate the field wires and stresses from the wires could damage the product.

Although the limits shown for each mounting option comply with the National Electrical code (NEC), Siemens recommends use of the largest backbox option and the use of approved field wires whenever possible, to provide additional wiring room for easy installation and minimum stress on the product from wiring.

Caution: Check that the installed product will have sufficient clearance and wiring room prior to installing backboxes and conduit, especially if sheathed multiconductor cable or 3/4" conduit fittings are used.

- Mounting hardware for each mounting option is supplied.
- 2. Conduit entrances to the backbox should be selected to provide sufficient wiring clearance for the installed product. When extension rings are required, conduit should enter through the backbox, not the extension ring. Use Steel City #53151 (1-1/2" deep) or #53171 (2-1/8" deep) extension rings (as noted in the mounting options) or equal with the same cut-out area.

- 3. When terminating field wires, do not use more lead length than required. Excess lead length could result in insufficient wiring space for the appliance.
- 4. Use care and proper techniques to position the field wires in the backbox so that they use minimum space and produce minimum stress on the product. This is especially important for stiff, heavy gauge wires and wires with thick insulation or sheathing.
- 5. Do not pass additional wires (used for other than the appliance) through the backbox "unless the backbox is of a sufficient size to permit additional wiring as described in NEC 314.16 (B)". Such additional wires could result in insufficient wiring space for the appliance.

NOTE: Due to continuous development of our products, specifications and offerings are subject to change without notice in accordance with Siemens Inc. standard terms and conditions.

BACKBOX MOUNTING HEIGHTS for SIEMENS WALL MOUNTED HORIZONTAL STROBE APPLIANCES NFPA-72 (2007)

7.5.4.1* Wall-mounted appliances shall be mounted such that the entire lens is not less than 2030 mm (80 in.) and not greater than 2440 mm (96 inc.) above the finished floor or at the mounting heigh specified using the performance-based alternative 7.5.4.5

7.5.4.2 Where low ceiling heights do not permit mounting at ta minimum of 2030 mm (80 in.), visible appliances shall be mounted within 150 mm (6 in.) of the ceiling. The room size covered by a strobe of a given value shall be reduced by twice the difference between the minimum mounting height of 2030 mm (80 inc.) and the actual, lower mounting height.

		AS/AH Strobe	Series S RET Flush and Retrofi	RO d Surface	Series NS Horn Strobe		Series Z and ST Strobe		Series MTH Multitone	
Backbox Mounting Options*	80 IN	6 IN	80 IN	6 IN	80 IN	6 IN	80 IN	6 IN	80 IN	6 IN
(B) 1-Gang x 2" Deep - Flush (BO)	77 ½	8 ½"			78 ³ / ₈ "	7 ⁵ / ₈ "	79 ¹/ ₈ "	6 ⁷ / ₈ "		
(D) 4" x 4" x 1.5" Deep - Flush (BO)	77"	9"	83 15/16"		77 7/8"	8 1/8"	78 ⁵ / ₈ "	7 3/8"	79 ¹⁵ / ₁₆ "	6 ¹ / ₁₆ "
(E) 4" x 4" x 2.125" Deep - Flush (BO)	77"	9"	83 15/16"		77 ⁷ / ₈ "	8 ¹ / ₈ "	78 ⁵ / ₈ "	7 ³ / ₈ "	79 ¹⁵ / ₁₆ "	6 ¹ / ₁₆ "
(F) 2-Gang x 3.5" Deep - Flush (BO)	77 ½"	8 ½"			78 ³ / ₈ "	7 ⁵ / ₈ "	79 ¹/ ₈ "	6 ⁷ / ₈ "	80 ⁹ / ₁₆ "	5 ⁷ / ₁₆ "
(G) 2-Gang x 1.75" Deep - Surface (BO)	77 ½"	8 ½"			78 ³ / ₈ "	7 ⁵ / ₈ "	79 ¹/ ₈ "	6 ⁷ / ₈ "	80 ⁹ / ₁₆ "	5 ⁷ / ₁₆ "
(M) MT-SUR-BOX Surface & Weatherproof (SP)									79 ³ / ₈ "	6 5/8"
(P) SBBS Surface (SP)									79 1/4"	6 ³ / ₄ "
(Q) 4" x 4" x 2.125" Box w/ 1.5" Extension Ring - Flush (BO)										
(U) 5" Square Backbox w/ Extension Ring, Flush (BO)	69 ½"	8 ½"	83 ⁷ / ₁₆ "		77 3/8"	7 5/8"	78 1/8"	6 7/8"	79 ⁷ / ₁₆ "	5 ⁹ / ₁₆ "
(X) SHBBS (SP) Shallow Surface	76 ½"	9 ½"			77 ³ / ₈ "	8 ⁵ / ₈ "	78 ¹/ ₈ "	7 7/8"		
(Y) 4" x 4" x 1.5" Box w/ 1.5" Extension Ring Plate (BO)										
(Z) SBL2S Surface (SP)			78"							
(FF) ZBB							78 ¹ / ₈ "	7 7/8"		

	Series CH Chime Strobe		Series Speake	SET-V r Strobe		SEF-C r Strobe	Series SET-C Speaker Strobe		
Backbox Mounting Options*	80 IN	6 IN	80 IN	6 IN	80 IN	6 IN	80 IN	6 IN	
(P) SBB Surface (SP)	77 3/4	8 1/4"	79 ³ / ₁₆ "	6 13/18"	77 3/4"	8 1/4"	77 3/4"	8 1/4"	
(Q) 4" x 4" x 2.125" Box w/ 1.5" Extension Ring - Flush (BO)	77 ½"	7 ½"	80	6"	78 ½"	7 ½"	78 ½"	7 ½"	
(U) 5" Square Backbox w/ Extension Ring - Flush (BO)	78"	7"	79 ½	5 ½"	78"	7"	78"	7"	
(X) SHBB (SP) Shallow Surface									
(Y) 4" x 4" x 1.5" Box w/ 1.5" Extension Ring Plate - Flush (BO)	78 ½"	7 ½"	80"	6"					

^{*} Measured from Bottom of Backbox

NOTES: (BO) = By Others (SP) = Siemens Product

WARNING: PLEASE READ THESI USING, SPECIFYING OR APPLYIN CAUTIONS AND WARNINGS COU OF THESE PRODUCTS IN AN EM SERIOUS INJURY OR DEATH TO Y	G THIS PRODUCT. FAILURE ILL RESULT IN IMPROPER AT THE RESULT IN IMPROPER AT THE RESULT IN WHICH THE RESULT IN THE	TO COMPLY WITH PPLICATION, INST	ANY OF THESE INSTR FALLATION AND/OR O	UCTIONS, PERATION
Siemens Building Technologies Fire Safety	Fire Safety 8 Fernwood Road Florham Park, NJ 07932 Tel: (973) 593-2600 FAX: (973) 593-6670 Website: www.sbt.siemens.com/fi	6/07 5M SFS-IG Printed in U.S.A.	Fire Safety 2 Kenview Boulevard Brampton, Ontario Canada L6T 5E4 Tel: (905) 799-9937 FAX: (905) 799-9858	June 2007 New Issue